

## 301 S. Meridian St, Wichita, KS

| LOT SIZE:      | APPROX. 2.13 ACRES       |
|----------------|--------------------------|
| BUILDING SIZE: | 25,429 SF                |
| YEAR BUILT:    | 1924 & 2003              |
| ZONING:        | PUD, NEIGHBORHOOD RETAIL |
|                | W/ EVENT CENTER          |

## Be a part of the Muse Meridian community!

Small or large spaces available with flexible short term leases. Grow your business with a professional Mid-town location close to Friends University and Newman.

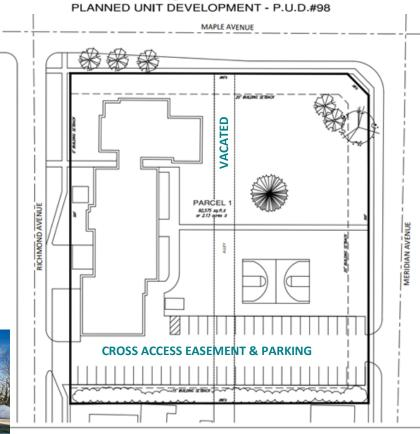




## **PROPERTY HIGHLIGHTS**

- Multiple spaces available for lease in this intentionally inspired commercial building.
- One acre corner land for outdoor events &/or future expansion.
- Prime midtown service area just North of Kellogg/US-54/KS 400 on Meridian Avenue by Friends University and Newman University.
- Mixed uses and diversification.



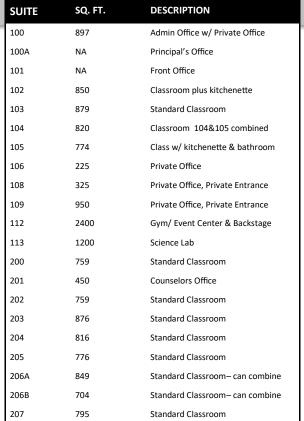


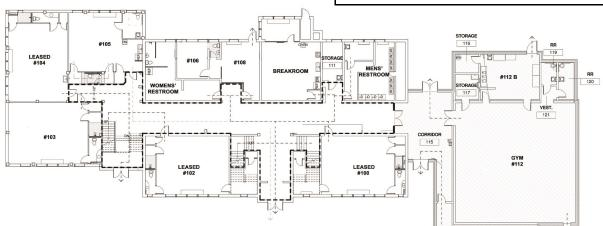
METRO MERIDIAN



## 301 S. Meridian St, Wichita, KS







1 FIRST FLOOR



